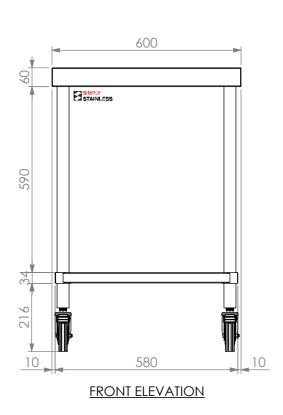
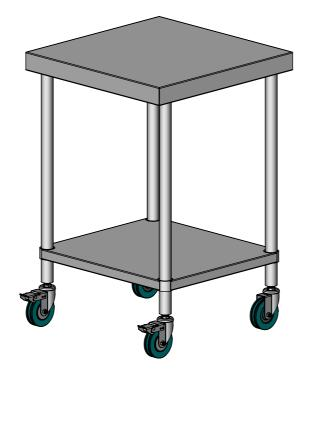
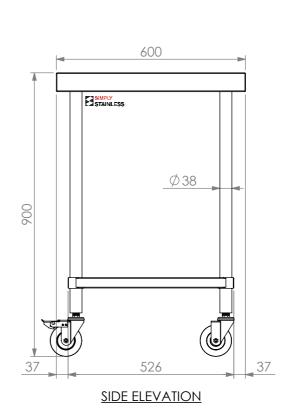
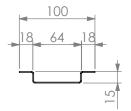


SECTION J-J









REINFORCING CHANNEL I DETAIL REINFORCING CHANNEL II DETAIL



COPYRIGHT © 2018

This drawing is the property of CI GROUP PTY LTD.

Tradings as SIMPLY STAINLESS and It may not be copied, reproduced or modified in whole or in part without prior written permission of CI GROUP PTY LTD. SIMPLY STAINLESS reserves the right to change specification and design without notice.

EU 03-6-0600 MOBILE WORK BENCH

SCALE : 1:15

CONSTRUCTION NOTES:

- 1. TOPS MADE FROM 1.2mm STAINLESS STEEL.
- 2. CORE MADE FROM 3.0mm ZINC ANNEAL.
- 3. FRAME MADE FROM Ø38mm STAINLESS STEEL
- 4. UNDERSHELF MADE FROM 1.2mm STAINLESS STEEL WITH STAINLESS STEEL SUPPORTS.
- 5. FEET ARE Ø100mm SWIVEL CASTORS, 2x LOCKING & 2x NON-LOCKING.

EU 03-6-0600